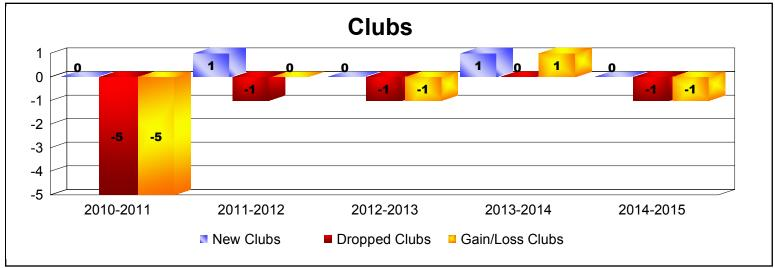
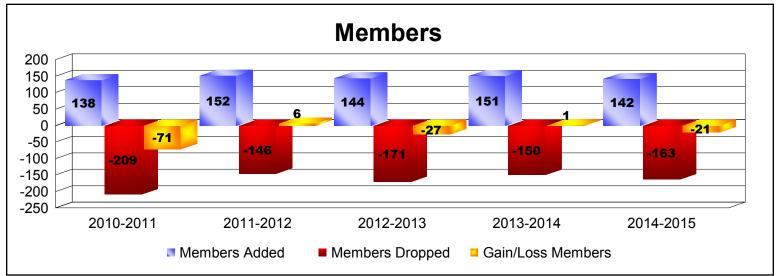
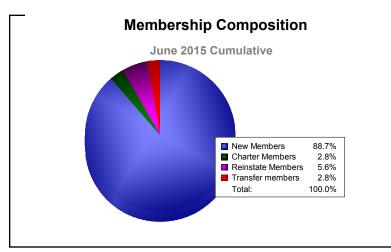
District 13 D

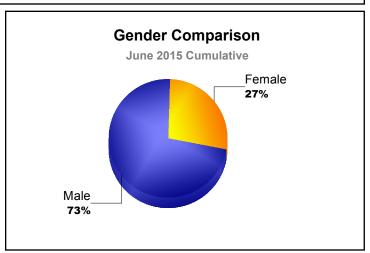
As of June 2015 Cumulative

Year	New Clubs	Dropped Clubs	Gain/ Loss Clubs	New Members	Charter Members	Reinstate Members	Transfer Members	Total Member Added	Total Members Dropped	Gain/ Loss Members
2010-2011	0	-5	-5	123	1	3	11	138	-209	-71
2011-2012	1	-1	0	120	22	7	3	152	-146	6
2012-2013	0	-1	-1	133	1	4	6	144	-171	-27
2013-2014	1	0	1	106	24	4	17	151	-150	1
2014-2015	0	-1	-1	126	4	8	4	142	-163	-21
Average	0	-2	-1	122	10	5	8	145	-168	-22









MBR0065 Page 1 of 1 7/23/2015 9:07:32AM